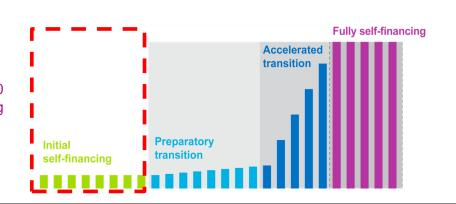


# **Afghanistan**

# Region: EMRO

## Key information on co-financing

- Gross National Income per capita (2017):
- Co-financing status (2019): Initial self-financing
- Country is projected to remain in initial self-financing phase for next 5 years



### **Immunisation financing**

	2013		2014	2015	2016	2017
Vaccines used in routine immunisation						
<ul> <li>Government expenditure</li> </ul>	\$ 789,645 \$	5	2,050,000	\$ 1,500,000	\$ 1,802,500	\$ 1,500,000
- Total expenditure	\$ 13,200,000 \$	5	44,721,812	\$ 29,313,173	\$ 33,419,658	\$ 36,948,770
- Government as % of total	6%		5%	5%	5%	4%
Routine immunisation						
<ul> <li>Government expenditure</li> </ul>	\$ 1,239,297 \$	5	2,050,000	\$ 2,500,000	\$ 3,584,776	\$ 3,282,276
- Total expenditure	\$ 34,712,358 \$	5	44,820,404	\$ 44,883,366	\$ 44,946,327	\$ 53,431,789
- Government as % of total	4%		5%	6%	8%	6%

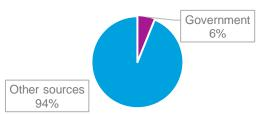
Source: WHO-UNICEF Joint Reporting Form 2017

Domestic General government expenditure on health as a share of gross domestic product:

2%

Source: WHO National Health Accounts, 2015

# Expenditure on routine immunisation in 2017



#### **Gavi supported vaccines**

Vaccines	Туре	Year(s) of Gavi support	Co-financing required
Tetra DTP - HepB	Routine	2006 - 2010	No
Pentavalent	Routine	2009 - present	Yes
PCV	Routine	2013 - present	Yes
Measles SIA	Campaign	2015	No
IPV	Routine	2015 - present	No
Rota	Routine	2018 - present	Yes

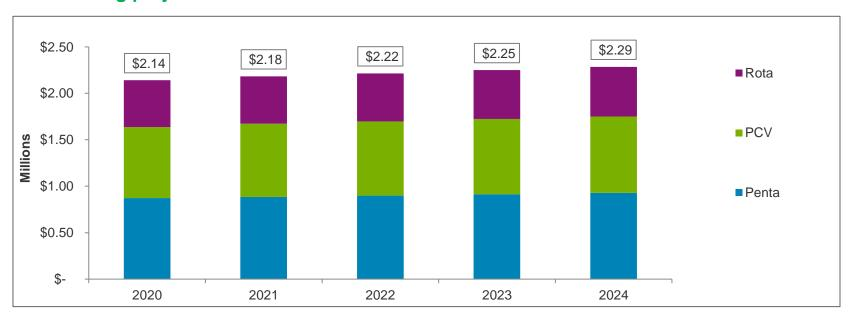
### **Co-financing payments**

	Total amount paid by the country		Co-fina	anced vaccines		
2008	\$	-				
2009	\$	448,000	Penta	-		
2010	\$	382,000	Penta	-		
2011	\$	380,000	Penta	-		
2012	\$	395,000	Penta	-		
2013	\$	967,000	Penta	PCV		
2014	\$	1,879,000	Penta	PCV		
2015	\$	1,259,000	Penta	PCV		
2016	\$	1,682,000	Penta	PCV		
2017	\$	1,907,000	Penta	PCV		
2018	\$	1,899,000	Penta	PCV	Rota	

## **Co-financing obligations for 2019**

	Co-financing obligations		Co-financing obligations
	(in US\$)		(in doses)
Pentavalent	\$	817,500	1,149,000
PCV	\$	744,500	249,400
Rota	\$	491,500	213,000
Total	<b>\$</b>	2.053.500	

## Co-financing projections for 2020 - 2024



	2020	2021	2022	2023	2024
Penta	\$ 872,566	\$ 885,821	\$ 898,740	\$ 913,113	\$ 927,522
PCV	\$ 764,174	\$ 786,609	\$ 798,081	\$ 810,845	\$ 823,639
Rota	\$ 505,262	\$ 510,355	\$ 518,433	\$ 526,515	\$ 534,617
Total	\$ 2,142,001	\$ 2,182,784	\$ 2,215,254	\$ 2,250,473	\$ 2,285,777

- Projections are based on Gavi's operational forecast version 16.These projections do not guarantee renewal of support or approval of country's application.
- Final co-financing obligations will be communicated through decision letters.