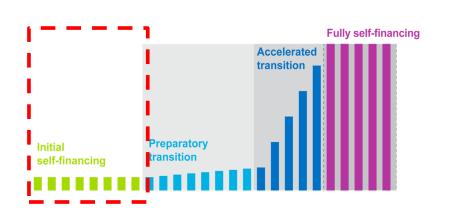


Niger

Region: West Africa

Key information on co-financing

- Gross National Income per capita (2017):
- Co-financing status (2019): Initial self-financing Country is projected to say in initial self-financing phase for next 5 years



Immunisation financing

		2013		2014		2015		2016		2017
Vaccines used in routine immunisation										
 Government expenditure 	\$	1,755,769	\$	1,775,465	\$	3,868,459	\$	3,534,761	\$	2,696,731
 Total expenditure 	\$	4,674,500	\$	4,022,431	\$	31,063,632	\$	21,726,225	\$	12,649,925
- Government as % of total		38%		44%		12%	16%		21%	
Routine immunisation										
 Government expenditure 	\$	-	\$	-	\$	4,513,146	\$	4,188,796	\$	4,236,769
 Total expenditure 	\$	-	\$	-	\$	32,635,279	\$	27,274,447	\$	13,088,244
- Government as % of total	N/A			N/A		14%		15%		32%

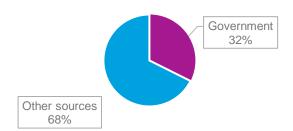
Source: WHO-UNICEF Joint Reporting Form 2017

Domestic General government expenditure on health as a share of gross domestic product:

0.03%

Source: WHO National Health Accounts, 2015

Expenditure on routine immunisation in 2017



Gavi supported vaccines

Vaccines	Туре	Year(s) of Gavi support	Co-financing required
Pentavalent	Routine	2008-present	Yes
Yellow Fever	Routine	2008-present	Yes
HPV	Demonstration	2014	No
PCV	Routine	2013-present	Yes
Rotavirus	Routine	2014-present	Yes
IPV	Routine	2015-present	No
MenA	Routine	2017-present	Yes
MenA	Campaign	2010 - 2011	No

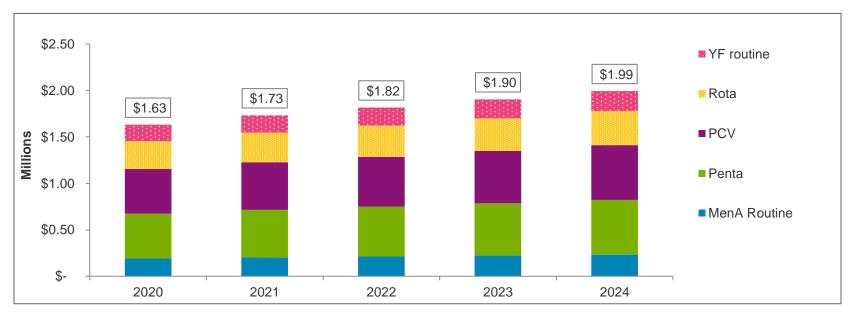
Co-financing payments

	Tota	al amount paid by the country	Co-fina	nced vaccines			
2008	\$	1,620,000	Penta	YF			
2009	\$	1,496,000	Penta	YF			
2010	\$	940,000	Penta	YF			
2011	\$	712,000	Penta	YF			
2012	\$	1,351,000	Penta	YF			
2013	\$	453,000	Penta	YF			
2014	\$	1,756,000	Penta	YF	PCV	Rota	
2015	\$	1,631,000	Penta	YF	PCV	Rota	
2016	\$	1,315,000	Penta	YF	PCV	Rota	
2017	\$	939,000	Penta	YF	PCV	Rota	
2018	\$	1,769,000	Penta	YF	PCV	Rota	MenA

Co-financing obligations for 2019

	Co-financing obligations		Co-financing obligations
	(in US\$)		(in doses)
PCV	\$	699,000	234,000
YF	\$	207,500	169,900
Pentavalent	\$	759,000	1,067,000
MenA	\$	205,000	385,000
Rota	\$	467,000	202,500
Total	\$	2,337,500	

Co-financing projections for 2020 - 2024



	2020	2021	2022	2023	2024	
MenA Routine	\$ 190,696	\$ 202,352	\$ 212,106	\$ 222,192	\$	232,605
Penta	\$ 482,127	\$ 512,090	\$ 537,175	\$ 563,131	\$	589,940
PCV	\$ 482,127	\$ 512,090	\$ 537,175	\$ 563,131	\$	589,940
Rota	\$ 301,315	\$ 319,864	\$ 335,388	\$ 351,446	\$	368,027
YF routine	\$ 175,440	\$ 186,164	\$ 195,137	\$ 204,417	\$	213,997
Total	\$ 1,631,704	\$ 1,732,560	\$ 1,816,981	\$ 1,904,318	\$	1,994,510

- Projections are based on Gavi's operational forecast version 16.
- These projections do not guarantee renewal of support or approval of country's application.
- Final co-financing obligations will be communicated through decision letters.