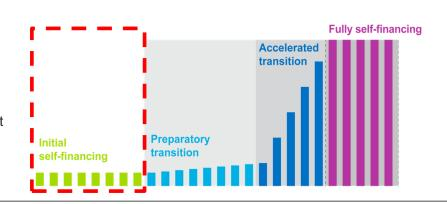


South Sudan

Region: East Africa

Key information on co-financing

- Gross National Income per capita (2017): \$ 748
- Co-financing status (2019): Initial self-financing
- Country is projected to stay in initial self financing phase for next 5 years.



Immunisation financing

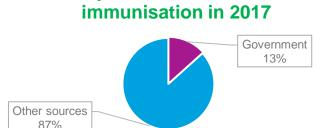
		2013		2014		2015		2016		2017	
Vaccines used in routine immunisation											
 Government expenditure 	\$	-	\$	265,000	\$	400,000	\$	252,000	\$	341,000	
 Total expenditure 	\$	1,943,003	\$	581,995	\$	5,391,424	\$	3,250,000	\$	2,657,903	
- Government as % of total		0%		46%		7%		8%		13%	
Routine immunisation											
 Government expenditure 	\$	-	\$	-	\$	650,000	\$	383,000	\$	517,653	
 Total expenditure 	\$	-	\$	-	\$	6,152,843	\$	3,263,100	\$	3,879,867	
 Government as % of total 	N/A			N/A		11%		12%		13%	

Source: WHO-UNICEF Joint Reporting Form 2017

Domestic General government expenditure on health as a share of gross domestic product:

0.06%

Source: WHO National Health Accounts, 2015



Expenditure on routine

Gavi supported vaccines

Vaccines	Type	Year(s) of Gavi support	Co-financing required
Pentavalent	Routine	2014-present	Yes
IPV	Routine	2015-present	No
Meningitis A	Campaign	2016- 2018	No
Measles	Campaign	2017	No

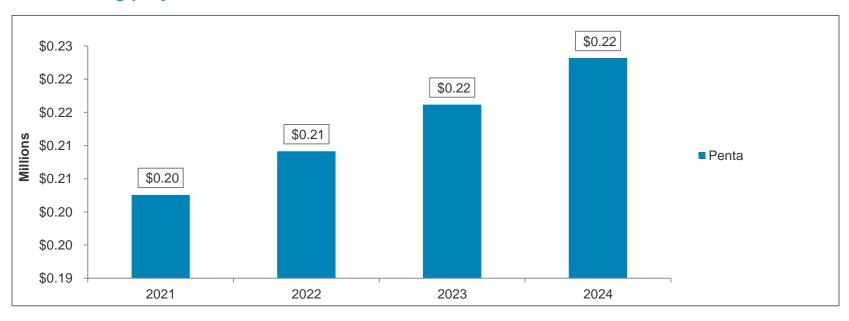
Co-financing payments

	Tot	al amount paid by the country	Co-financed vaccines
2014	\$	237,000	Penta
2015*	\$	-	Penta
2016*	\$	-	Penta
2017*	\$	-	Penta
2018*	\$	-	Penta

^{*} The 2015 - 2017 co-financing requirements were waived by the Board.

Note: Country has been approved for co-financing waiver for 2018 - 2020 by Gavi board.

Co-financing projections for 2021 - 2024



	2021	2022	2023	2024
Penta	\$ 202,565	\$ 209,149	\$ 216,181	\$ 223,201
Total	\$ 202,565	\$ 209,149	\$ 216,181	\$ 223,201

- Projections are based on Gavi's operational forecast version 16.
- These projections do not guarantee renewal of support or approval of country's application.
- Final co-financing obligations will be communicated through decision letters.