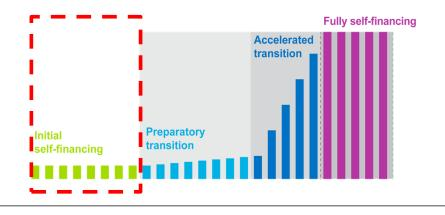


Uganda

Region: East Africa

Key information on co-financing

- Gross National Income per capita (2017):
 \$
 600
- Co-financing status (2019): Initial self-financing Country is projected to remain in initial transition phase for next 5 years.



Immunisation financing

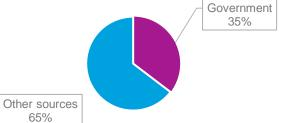
	2013		2014		2015		2016		2017
1									
\$	3,006,424	\$	4,337,739	\$	4,384,904	\$	4,432,069	\$	5,151,336
\$	18,949,424	\$	29,851,928	\$	40,451,462	\$	71,279,091	\$	26,255,111
	16%		15%		11%		6%		20%
+									
\$	-	\$	-					\$	12,085,219
\$	20,939,393	\$	33,056,604	\$	63,357,678	\$	93,658,753	\$	34,179,988
	N/A		N/A		N/A		N/A		35%
	\$	\$ 18,949,424 16% \$ - \$ 20,939,393	\$ 3,006,424 \$ \$ 18,949,424 \$ 16% \$ - \$ \$ 20,939,393 \$	\$ 3,006,424 \$ 4,337,739 \$ 18,949,424 \$ 29,851,928 16% 15% \$ - \$ - \$ 20,939,393 \$ 33,056,604	\$ 3,006,424 \$ 4,337,739 \$ \$ 18,949,424 \$ 29,851,928 \$ 16% 15% \$ - \$ - \$ 20,939,393 \$ 33,056,604 \$	\$ 3,006,424 \$ 4,337,739 \$ 4,384,904 \$ 18,949,424 \$ 29,851,928 \$ 40,451,462 16% 15% 11% \$ - \$ - \$ 20,939,393 \$ 33,056,604 \$ 63,357,678	\$ 3,006,424 \$ 4,337,739 \$ 4,384,904 \$ \$ 18,949,424 \$ 29,851,928 \$ 40,451,462 \$ 16% 15% 11% \$ - \$ - \$ 20,939,393 \$ 33,056,604 \$ 63,357,678 \$	\$ 3,006,424 \$ 4,337,739 \$ 4,384,904 \$ 4,432,069 \$ 18,949,424 \$ 29,851,928 \$ 40,451,462 \$ 71,279,091 16% 15% 11% 6% \$ - \$ - \$ 20,939,393 \$ 33,056,604 \$ 63,357,678 \$ 93,658,753	\$ 3,006,424 \$ 4,337,739 \$ 4,384,904 \$ 4,432,069 \$ \$ 18,949,424 \$ 29,851,928 \$ 40,451,462 \$ 71,279,091 \$ 16% 15% 11% 6% \$ - \$ - \$ - \$ \$ 20,939,393 \$ 33,056,604 \$ 63,357,678 \$ 93,658,753 \$

Source: WHO-UNICEF Joint Reporting Form 2017

Domestic General government expenditure on health as a share of gross domestic product: **1.0%**

Source: WHO National Health Accounts, 2015

Expenditure on routine immunisation in 2017



Rota Rota

Gavi supported vaccines

Vaccines	Туре	Year(s) of Gavi support	Co-financing required
Pentavalent	Routine	2002*-present	Yes
PCV	Routine	2013-present	Yes
IPV	Routine	2016-present	No
HPV	Routine	2015-present	Yes
MenA	Campaign	2017	No
Rota	Routine	2017-present	Yes

* Country started co-financing Penta from 2008

Co-financing payments

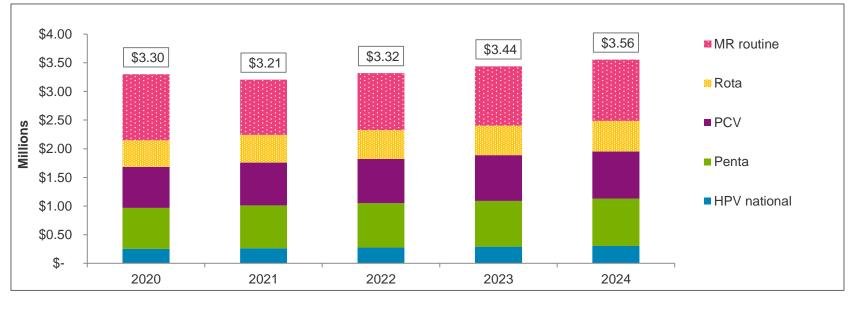
	Total amount paid by the country		Co-fina	nced vaccines		
2008	\$	938,000	Penta	-	-	
2009	\$	1,257,000	Penta	-	-	

2010	\$ 637,000	Penta	-	-	
2011	\$ 627,000	Penta	-	-	
2012	\$ 1,210,000	Penta	-	-	
2013	\$ 1,694,000	Penta	PCV	-	
2014	\$ 1,394,000	Penta	PCV	-	
2015	\$ 2,238,000	Penta	PCV	HPV	
2016	\$ 2,054,000	Penta	PCV	HPV	
2017	\$ 1,709,000	Penta	PCV	HPV	
2018	\$ 3,114,000	Penta	PCV	HPV	

Co-financing obligations for 2019

	Co-financing obligation	ions Co-financing obligation	S
	(in US\$)	(in doses)	
PCV	\$ 819	,000	266,400
Pentavalent	\$ 704	,000	989,500
HPV	\$ 156	,000	34,300
Rota	\$ 426	,000	184,500
MR	\$ 970	,000	1,489,400
Pentavalent -Refugee	\$5	,500	7,500
PCV -Refugee support	\$ 4	,000	1,600
Rota -Refugee suppor	\$3	,500	1,500
MR -Refugee support	\$ 46	,500	71,000
Total	\$ 3,134	,500	

Co-financing projections for 2020 - 2024



	2020	2021	2022	2023	2024
HPV national	\$ 251,407	\$ 263,772	\$ 276,832	\$ 290,200	\$ 303,855
Penta	\$ 715,997	\$ 747,030	\$ 772,434	\$ 798,236	\$ 824,381
PCV	\$ 715,997	\$ 747,030	\$ 772,434	\$ 798,236	\$ 824,381
Rota	\$ 465,228	\$ 485,163	\$ 501,477	\$ 518,041	\$ 534,821
MR routine	\$ 1,150,244	\$ 962,703	\$ 997,562	\$ 1,033,020	\$ 1,069,006
Total	\$ 3,298,872	\$ 3,205,697	\$ 3,320,739	\$ 3,437,733	\$ 3,556,444

• Projections are based on Gavi's operational forecast version 16.

• These projections do not guarantee renewal of support or approval of country's application.

• Final co-financing obligations will be communicated through decision letters.