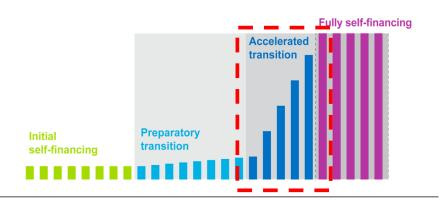


### **Vietnam**

## **Region: WPRO**

### Key information on co-financing

- Gross National Income per capita (2017): \$ 2,170
- Co-financing status (2019): Accelerated transition phase
- Country will start fully self-financing all its vaccines from 2020.
- Country is eligible to apply for new vaccine support in 2019.



## Immunisation financing

		2013	2014	2015	2016	2017
Vaccines used in routine immunisation						
<ul> <li>Government expenditure</li> </ul>	\$	6,884,000 \$	7,861,095 \$	10,800,000 \$	10,579,597 \$	7,968,209
<ul> <li>Total expenditure</li> </ul>	\$	16,110,000 \$	18,391,875 \$	21,329,630 \$	19,417,981 \$	12,454,509
<ul> <li>Government as % of total</li> </ul>		43%	43%	51%	54%	64%
Routine immunisation						
<ul> <li>Government expenditure</li> </ul>	\$	9,366,500 \$	8,652,637 \$	8,359,436 \$	9,862,619 \$	11,677,024
<ul> <li>Total expenditure</li> </ul>	\$	28,000,000 \$	29,978,375 \$	27,466,716 \$	30,076,139 \$	12,811,707
<ul> <li>Government as % of total</li> </ul>		33%	29%	30%	33%	91%

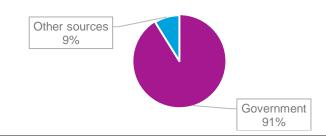
Source: WHO-UNICEF Joint Reporting Form 2017

Domestic General government expenditure on health as a share of gross domestic product:

0.1%

Source: WHO National Health Accounts, 2015

# **Expenditure on routine** immunisation in 2017



#### **Gavi supported vaccines**

Vaccines	Type	Year(s) of Gavi support	Co-financing required
HepB mono	Routine	2002 - 2007	No
Pentavalent	Routine	2006 - present	Yes
Measles	Routine	2007 - 2011	No
Measles-Rubella	Campaign	2014 - 2015	No
IPV	Routine	2015 - present	No
JE	Campaign	2017	No

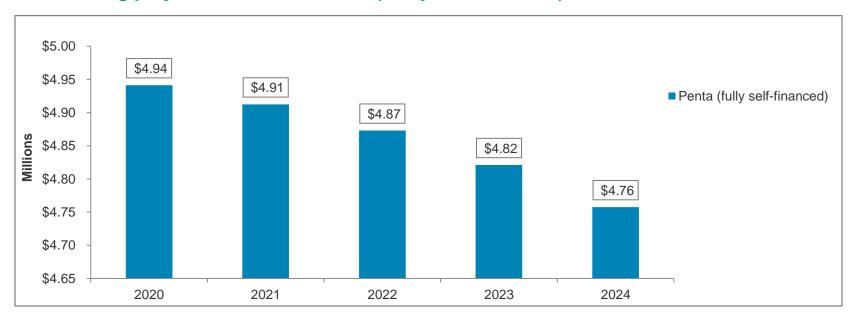
## **Co-financing payments**

	Total amount paid by the country		Co-financed vaccines
2010	\$	1,408,000	Penta
2011	\$	1,628,000	Penta
2012	\$	2,106,000	Penta
2013	\$	2,507,000	Penta
2014	\$	2,959,000	Penta
2015	\$	3,142,000	Penta
2016	\$	3,970,000	Penta
2017	\$	2,558,000	Penta
2018	\$	6,064,000	Penta
	-		

## **Co-financing obligations for 2019**

	Co-finance (in US\$)	cing obligations	Co-financing obligations (in doses)
Pentavalent	\$	5,883,000	5,036,200
Total	\$	5.883.000	

## Co-financing projections for 2020 - 2024 (Fully Self-financed)



Penta (fully self-financed) **Total** 

2020	2021	2022	2023	2024
\$ 4,941,265	\$ 4,912,317	\$ 4,872,867	\$ 4,821,031	\$ 4,757,528
\$ 4.941.265	\$ 4.912.317	\$ 4.872.867	\$ 4.821.031	\$ 4.757.528

- Projections are based on Gavi's operational forecast version 16.
- Country is expected to introduce Rota in 2021.
- These projections do not guarantee renewal of support or approval of country's application.
- Final co-financing obligations will be communicated through decision letters.