UPDATE FROM THE SECRETARIAT, INCLUDING 2016-2020 STRATEGY, INDICATORS AND KPIS

GAVI BOARD MEETING Seth Berkley 14 June 2017, Geneva





www.gavi.org

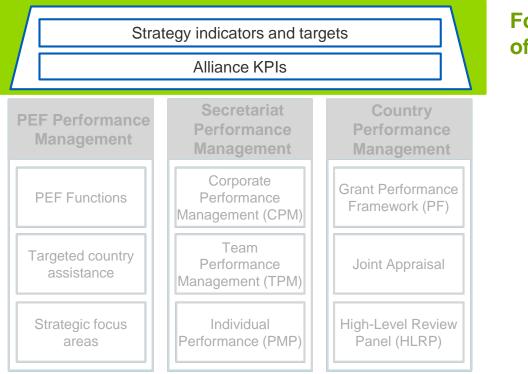
Second update on the 2016–2020 strategy

- Systematic, data-driven report on progress
- Based on new, ambitious framework
- Starting to bear fruit and strengthen our understanding
- Learning what works well and where we should revisit

Lessons on indicators discussed throughout



The Alliance accountability framework



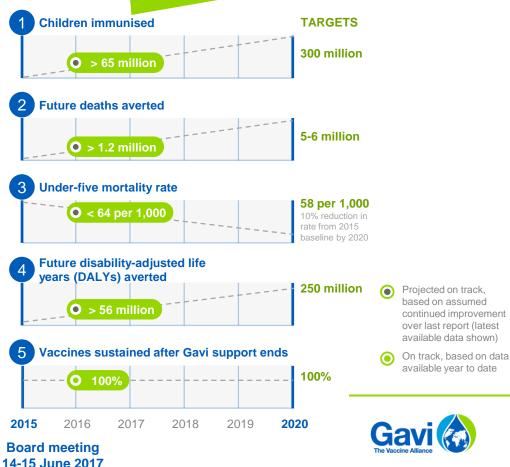
Focus of update



2016–2020 INDICATORS **MISSION PROGRESS**

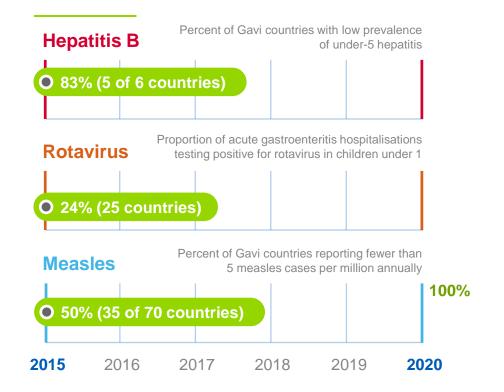
Estimate as of mid-2017: 100 million





Gavi 🚷

2016–2020 INDICATORS DISEASE DASHBOARD



Availability of data



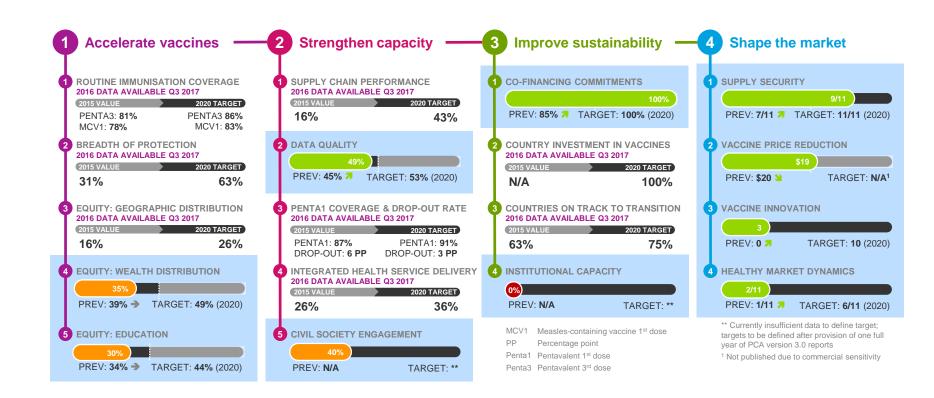






2016–2020 INDICATORS STRATEGY PROGRESS

6 ON TRACK
3 MODERATE DELAYS / CHALLENGES
1 SIGNIFICANT DELAYS / CHALLENGES
8 TO BE REPORTED Q3 2017



SG1 Equity indicators



Data source

Administrative data

Surveys

Surveys

- equityand poorest quintileGender
equity≤10% point differen
mothers with no edu
 - **≤10% point** difference in coverage between children of Survey mothers with no education vs secondary/higher education



Geographic

equity

Wealth

• Limited number and timing of surveys available

>80% third dose pentavalent coverage in all districts

≤10% point difference in coverage between richest

Quality of data

% of Gavi countries with:

Thresholds can mask important developments



SG1 Alliance work on equity

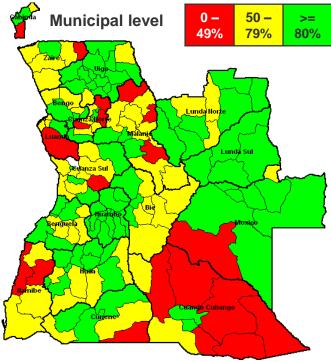
Equity mainstreamed in grant processes - key points:

- Where are the under-immunised children?
- What are the barriers to immunisation?
- How can Gavi support?

Improving sub-national data:

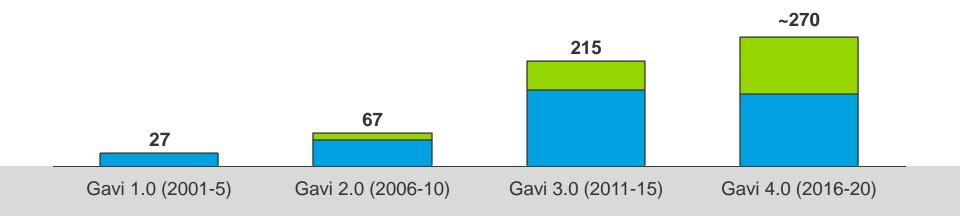
- Sub-national administrative coverage for PEF priority countries reported this year
- First reporting of sub-national data through joint reporting form
- Support to triangulation of sources at sub-national level to strengthen decision-making

ANGOLA Coverage with the third dose of pentavalent vaccine, 2016

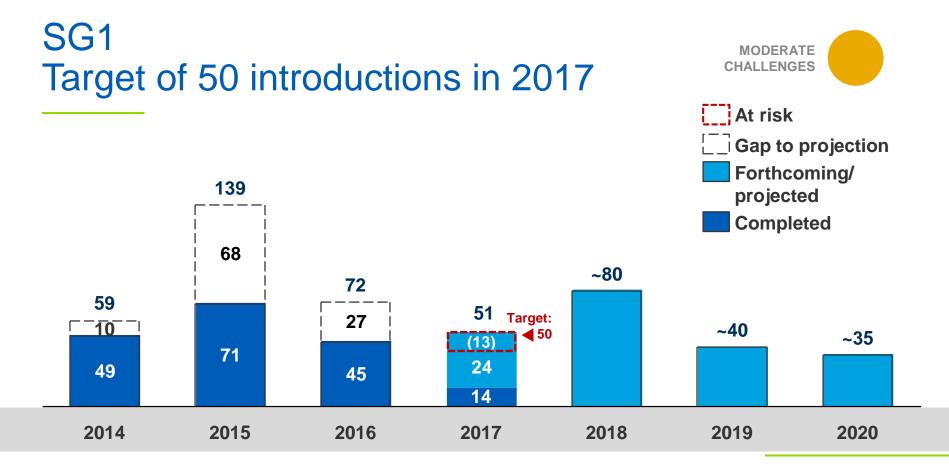


SG1 Vaccine introductions across strategy periods





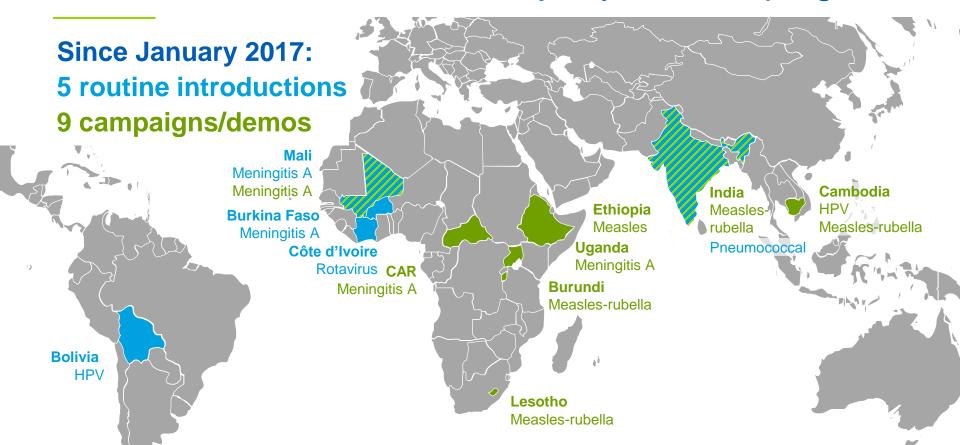








14 introductions in 2017 – majority are campaigns

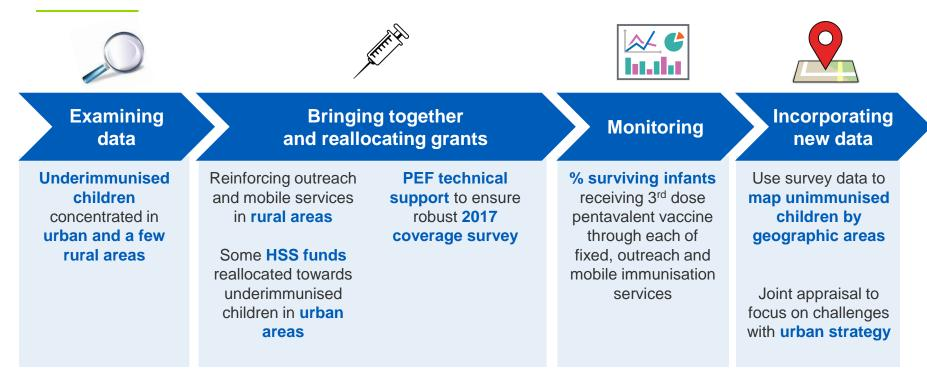


SG2 Grant performance frameworks: long-term vision

N	/ Completed/ongoing	In progress	Planned
Compliance	Use	Quality	Learning
All countries have grant performance frameworks (GPFs)	Joint appraisals High-level review panels	Focus on improving quality	Analyses & visualisation
80% of countries meet reporting requirement	Target: all 2017 joint appraisals use GPF analysesProgrammatic & financial performance analysis	Refine guidance, particularly for HSS metrics	Results & learning to inform 2021-2025 strategy



SG2 Using grant data to inform our strategy: Niger



SG2 Supply chain strategy: progress

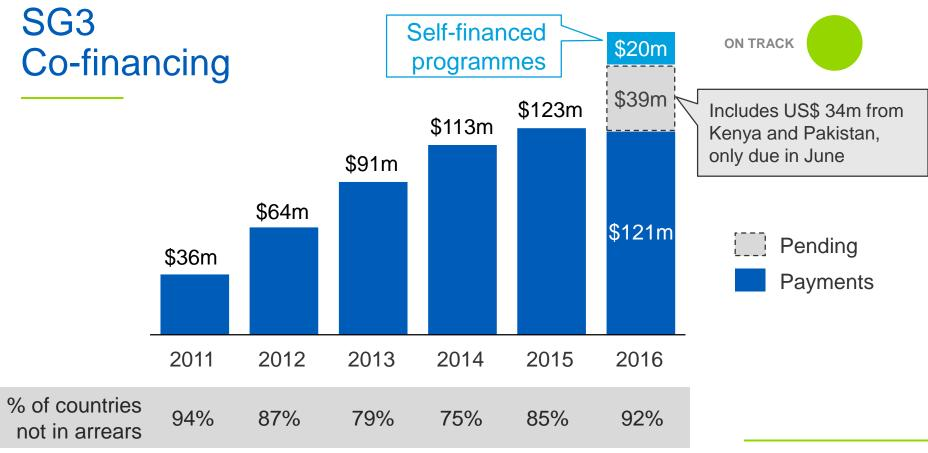
	\otimes		FU -		
) bles	Leadership	Continuous improvement plans	Data for management	Cold chain equipment	System design
2020 deliverables	35 countries have dedicated and competent supply chain leaders	All Gavi countries implement comprehensive supply chain management plans	30-40 countries use data to oversee supply chain and measure performance	40-50 countries have improved cold chain equipment	At least 10 countries have done system design
Current status	SC leaders in 10 countries meet competency requirements	32/47 countries show improvement in EVMs; 6 countries with EVMs >80%	23 countries started implementation	Applications from 42/51 eligible countries	10 countries started analyses; 7 countries implementing
	Accelerated		Accelerating Board meeting 14-15 June 2017	Accelerating	Accelerating

SG3 Transitioning countries



4 more countries transitioned end 2016





Board meeting

14-15 June 2017

As of 31 May 2017. Countries with co-financing requirements aligned to fiscal years, with waivers and pending reconciliation of self-procurement amounts.



16

SG3 Institutional capacity -

New indicator, measured through programme capacity assessments



Country	EPI capacity	NITAG	ICC
Burundi	×	×	\checkmark
Cambodia	\checkmark	×	\checkmark
Ghana	\checkmark	×	\checkmark
Guinea	×	×	×
Malawi	✓	×	\checkmark
Myanmar	×	×	\checkmark
Nepal	✓	\checkmark	×
Niger	×	\checkmark	N/a
Nigeria	N/a	✓	×
Тодо	×	\checkmark	\checkmark

✓ 47% of sub-indicators pass the threshold

- 10 countries with data so far
- ~12 more expected in 2017

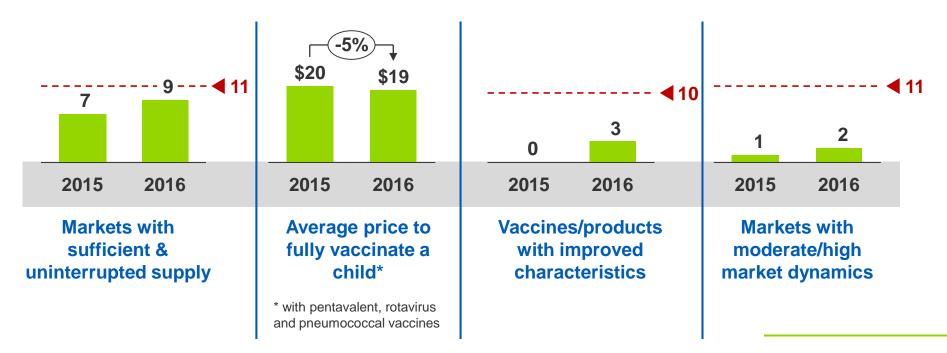


NITAG National immunisation technical advisory group

ICC Interagency coordination committee

SG4 Market shaping

ON TRACK





2016–2020 INDICATORS ALLIANCE PROGRESS

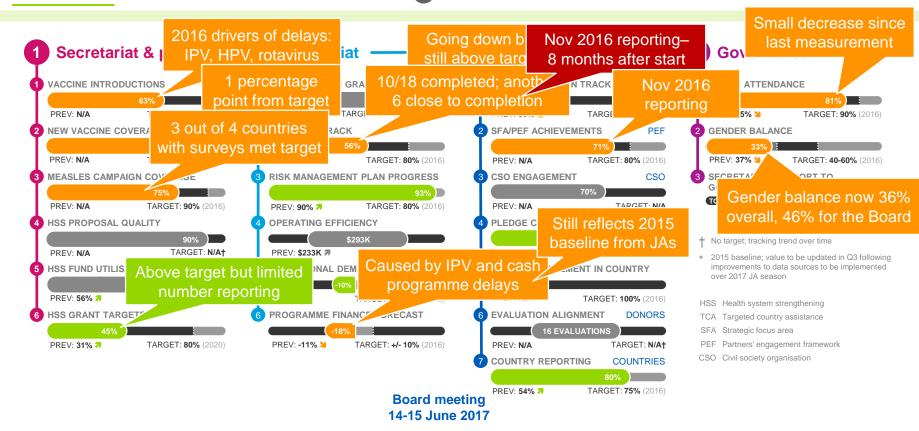
UPDATED: 25 April 2017

ON TRACK

MODERATE DELAYS / CHALLENGES

SIGNIFICANT DELAYS / CHALLENGES

TRACKING TREND ONLY (NO TARGETS OR PERFORMANCE RANKING)



THANK YOU



www.gavi.org